## Maxi & Combi Window Awnings

### **Retractable drop arm window awning systems**



The Maxi and Combi retractable window awning from Sunair® is the ideal solution for complete solar control and privacy in your home or business. The awnings can be lowered to any position to provide as little or as much sunlight as you want. With a traditional awning flair the awning fabric when not in use is rolled up and protected by an optional hood or cassette.

- Reduced cooling costs.
- Filter or block sunlight & glare through window.
- Fully retractable, eliminating seasonal storage of awnings.
- Can be lowered like a shade to create privacy.
- Manual or motorized with remote control available.
- Hundreds of fabric colors to choose from.



Awnings in normal down position





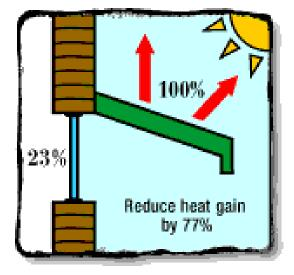
Awnings lowered 160° for privacy



## **BENEFITS OF AWNINGS**



- Reduces indoor temperatures and energy costs while keeping you cool on your deck or patio.
- Reduce heat gain inside by as much as 77% and reduce sunlight and glare through your window by as much as 94% (see Minnesota energy study).
- A Sunair awning keeps you cool on your patio or deck, but it also minimizes your exposure to the sun's harmful rays.
- A Sunair® retractable awning will increase your outdoor living area comfortably and efficiently at a fraction of the cost of a permanent addition







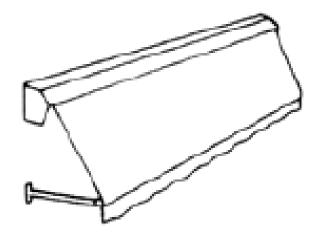
RECOMMENDED AS AN EFFECTIVE UV PROTECTANT

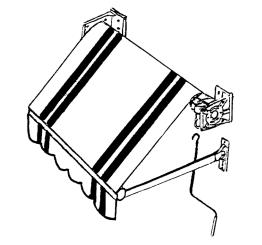


# **MAXI** Retractable window awning

The Maxi window awning is designed for residential and commercial applications and is typically wider than 10 ft. The system utilizes the same roller tube and front bar as our Lateral Arm systems. The arm is designed with a heavy-duty internal spring system. Manual gear operation is standard while hood and motors are optional.

Туре	Standard Frame Colors	Standard Widths	Standard Projections	Recommended Applications	Recommended Fabrics
Large Drop Arm Window Awning Retractable	9 standard Sunair colors	Through 30'	2'4", 3'4", 4'6", 5'8"	Large Window, Porch, Storefronts	Sunbrella, Tempotest / Para, Sattler, & Recasens







### **MEASURING MAXI AWNINGS:**

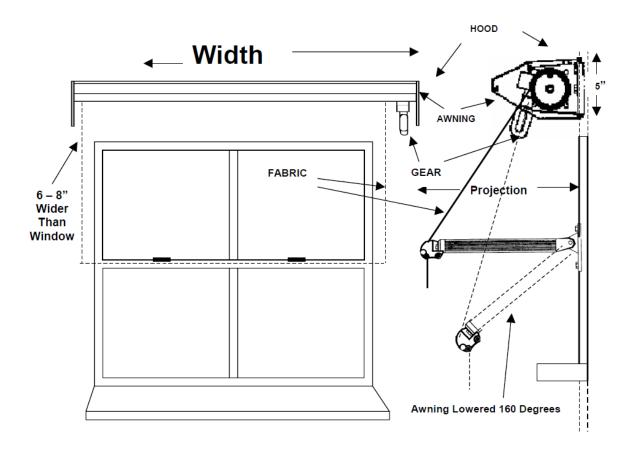
#### WIDTH:

The width ordered is the measurement from one end of the bracket to the other end of bracket and should include an extra 6 – 8" on each side of the window for proper coverage. The actual fabric is always 4" less than the awning width ordered (see illustration below), and the optional hood is always 1" longer than the awning width.

#### **PROJECTION:**

When measuring the projection of the awning take the view from the window into consideration. When the awning is extended in normal position the view should not be obstructed. The projection of the awning should be equal to half the height of the window. The awning will extend down 160 degrees for more privacy and protection from late afternoon sun. Minimum projection available is 15".

For complete information please read the installation manual.

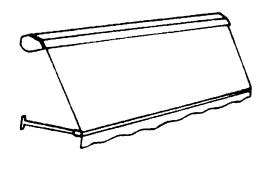




# **COMBI** Retractable window awning

The Combi window awning is designed for residential and commercial applications and is typically wider than 10 ft. The system utilizes the same roller tube and front bar as our Lateral Arm systems. The arm is designed with a heavy-duty internal spring system. Manual gear operation is standard while hood and motors are optional.

Туре	Standard Frame Colors	Standard Widths	Standard Projections	Recommended Applications	Recommended Fabrics
Small Drop Arm Window Awning Retractable	9 standard Sunair colors	Through 30'	2'4", 3'4", 4'6", 5'8"	Large Window, Porch, Storefronts	Sunbrella, Tempotest / Para, Sattler, & Recasens

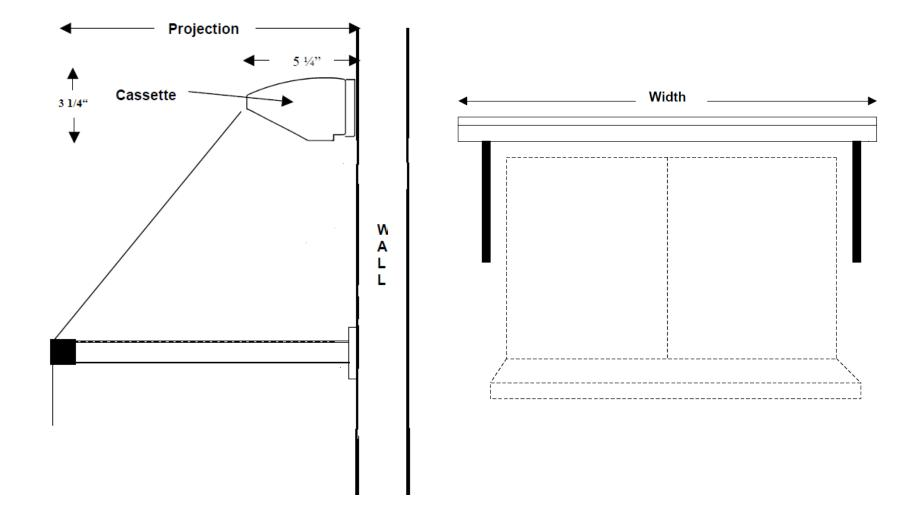







### **MEASURING COMBI AWNINGS:**

The recommended width for Combi is the window plus 6 - 8" on each side of glass for proper coverage. The recommended projection is half the height of the window. The cassette housing is  $3 \frac{1}{4}$ " high. The awnings can easily be mounted on to any type of wall or window casing. If mounting the awning on the casing or right above the window, make sure the window does not interfere with the awning or valance when the window is opened. The Combi comes standard with a manual gear mechanism, but can be fitted with an optional motor (See Somfy motor options and controls).






SUMAR & SOLAR SCREENS


**NOTE:** ACTUAL FRAME COLOR MAY VARY FROM DIGITAL IMAGES













#### 5348/14 Beige / Grey Multi

774/62 Green / Speckled Fancy



636/5 Green / Beige Fancy



5011/7 Tan / Green Fancy



948/21 Pale / Blue Classic



636/10 Grey / Blue Graduated



5348/79 Grey / Slate Multi



739/701 Sage / Beige Fancy



638/5 Green Grey Fancy



5071/7 Natural/Moss Graduated



951/92 Grey / Navy Classic



641/10 Blue / Beige Fancy



939/79 Yellow / Grey Elite



939/94 Grey Elite Stripe





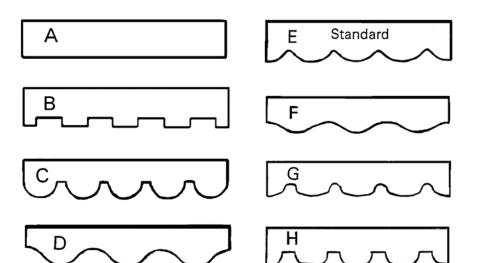
950/24 Grey / Charcoal Classic 967/926 Grey/Charcoal Elite 634/51 Grey / Natural Fancy



633/79 Grey/ Black Fancy



**VALANCE STYLES** 





Standard valance styles are listed here. Some styles may vary depending on the pattern and where the stripes fall. If a custom valance is required, include a well-dimensioned sketch with the order as well as instructions on style. Our standard valance is "E", if no valance style is specified, we use "E".

15	15/1	52	14	1481	94	57	54	58	12		neria per n Npe ï galon		einfassband ï ribete
73	84	11	20	25	26	55	72	56	62	7	5	8	
24	81	97	75	87	10	13	74	77	79	21	71	16	6

Colori e numerazioni sono identici alle tinte unite del Tempotest j Coloris et numÈration sont les mÍmes que les unis du Tempotest Colours and colour references correspond exactly to the Tempotest plains range j Die Farben bzw. die Farbnummer stimmen mit den Tempotest Uni-Farben "berein

Colores y numeraciÛn son iquales que los lisos del Tempotest

1 12 simi

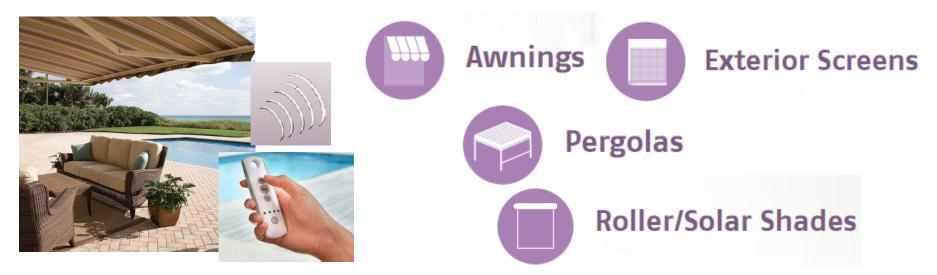




### Index Para / Tempotest Sunair Fabric collection SOLIDS • TWEEDS • BLOCK STRIPES • FANCY STRIPES • GRADUATED STRIPES

Pattern	Description	Pattern	Description	Pattern	Description
101 102 106 986/15 727/15 107 986/106 873/2 97/84 407/3 407/16 407/14 407/926 926 782/14 15 15/14 4015/91 15/1 4215/15 52 14 12 53 1302 7 5 407/6 8 13 407/13 75 87 79 407/79 15/79 84 426 11 81 73	Elite Toast Cappuccino Toffee Textured Lt. Grey Textured Med. Grey Textured Dk. Grey Textured Beige Textured Cocoa Plum Green Classic Tweed Moss Classic Tweed Toast Classic Tweed Taupe Classic Tweed Grey Classic Solid Beige Classic Solid Beige Classic Solid White Raw Raw Speckled Beige Textured Tan Tan Toast Yellow Pale Peach Sage Tweed Moss Green Forrest Green Green Tweed Medium Green Ocean Blue Blue Tweed Navy Blue Fancy Blue Grey Pepper Grey Stone Dark Terracotta Terracotta Red True Brown Burgundy	407/11 24 5374 5370 35 33 37 47 969 242 68 439 809 878 116/15 931 5347/58 5348/58 5349/930 636/14 945/97 946/58 947/14 949/91 959/14 959/84 5001/73 1101 636/84 639/99 1120 5009/1 5009/14 5009/14 5011/57 5072/86 5144/14 635/11 5011/11 5304/15 5173/12	Burgundy Tweed Black Smoke / Grey Stripe Beige / Grey Red / White Forest Green / White Forest Green / White Yellow / White Brown / Stone Grey Fancy Stripe Grey / White Black / Grey Dark Grey / White Cream / Green Beige / White Speckled Medium Blue / White Green / Cream Wide Grey / Wheat Multi Beige / Wheat Multi Beige / Wheat Multi Beige / Wheat Multi Beige / Brown Classic Brown Elite Stripe Beige Elite Stripe Beige Classic Brown / Beige Classic Brown / Beige Classic Brown / Beige Classic Beige / Toast Elite Beige / Brick Elite Burgundy / Grey Graduated Beige / Stripe Fancy Terracotta Graduated Tan / Natural Fancy Brown / Beige Fancy Brown / Stone Fancy Pastel / Natural Fancy Cranberry / Natural Fancy Cranberry / Natural Fancy Red / Grey Fancy Rose / Grey Fancy Yellow / Grey Stripe	5118/62 5009/12 1150 5349/5 5368/106 940/5 764/62 774/62 739/701 634/97 635/8 636/5 638/5 5001/1 5001/7 5011/7 5071/7 5167/5 484/3 948/21 951/92 769/75 5167/2 636/10 641/10 5001/13 5348/14 5348/79 939/79 939/94 950/24 967/926 634/51 633/79	Yellow/White Fancy Gold/Tan Stripe Rust / Green Multi Natural / Green Classic Toast / Grey / Rust Green Elite Stripe Green / Tweed Fancy Sage / Beige Fancy Green / Stone Fancy Green / Tan Fancy Green / Stone Fancy Green / Beige Fancy Green / Grey Fancy Green Graduated Moss Graduated Tan / Green Fancy Natural / Moss Graduated Green / Grey Fancy Pale / Blue Classic Grey / Navy Classic Cream / Blue Fancy Blue Graduated Bue / Grey Fancy Grey / Blue Graduated Bue / Grey Fancy Blue / Grey Fancy Grey / Blue Graduated Bue / State Multi Yellow / Grey Elite Grey / Charcoal Classic Grey / Natural Fancy Grey / Black Fancy

## **MOTORIZATION & AUTOMATION**



Sunair is proud to offer the full line of Somfy motors and controls for our awnings and screens program SOMFY RTS features motors with an integrated radio receiver that allows you to operate the awning by remote control with a wall mounted or hand held remote or by smart phone device. With a simple click of a button on your remote, the awning or shade will extend or retract automatically. The manual override Sunea motor is ideal for awnings and the Altus motors is ideal for exterior screens. Each motor can be configured with a cord & plug which can simply be plugged into your patio outlet. They are available in 11', 17', & 23' lengths.



## AVAILABLE BATTERY OPERATED REMOTES



One (1) through (16) channel hand held or wall mounted remotes are available. <u>Remotes are available in</u> <u>different colors to suit your style,</u> <u>please inquire.</u>

Telis hand-held remotes offer convenient and simple operation of every type of motorized application. Channels help organize the motorized products that are operated. Single channel remotes can operate one individual product or one group of motorized products. Multiple channel remotes can handle groups of motorized products.





Telis 1 Chronis RTS Timer

DecoFlex WireFree™ RTS Wall Switches





Smoove® 1 RTS Surfact Mount Wall Switch

## **AVAILABLE SENSORS & CONTROLS**





EOLIS 3D WIREFREE™ RTS

Wind sensor for lateral Arm Awnings only

The Eolis 3D WireFree<sup>™</sup> RTS Wind Sensor is a wireless, battery powered wind sensor that will automatically retract an awning based on wind generated movements.



SOLIRIS RTS 24V KIT Sun & Wind Sensor

The Soliris RTS Sun and Wind Sensor automatically controls your RTS motorized products based on current weather conditions.



**ONDEIS® WIREFREE** Sun & Rain Sensor

The Rain Sensor is a solar-powered combined rain and sun sensor compatible with Radio Technology Somfy<sup>®</sup> motorized exterior products, including awnings and screens.

The Somfy myLink<sup>™</sup> is a simple device that turns your smartphone or tablet into a sophisticated remote control for motorized products featuring Radio Technology Somfy<sup>®</sup>, allowing you to operate them whether you're home or not. Combine all the benefits of Somfy's RTS hand-held remotes and timers in a convenient app.









Sunis & ThermoSunis Indoor WireFree™ RTS Sensors



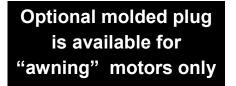


Radio Technology Somfy Radio Technology Somfy® (RTS) allows wireless radio control of motorized applications via the RTS family of controls.

The three (3) wire cords can be wired in parallel and can be ordered with a molded plug to simply plug into an exterior UL approved GFI outlet. The standard four (4) wire cords must be wired with a traditional toggle wall switch. Screens

can not be ordered with molded plugs on the end.

SOMFY MOTOR WIRING





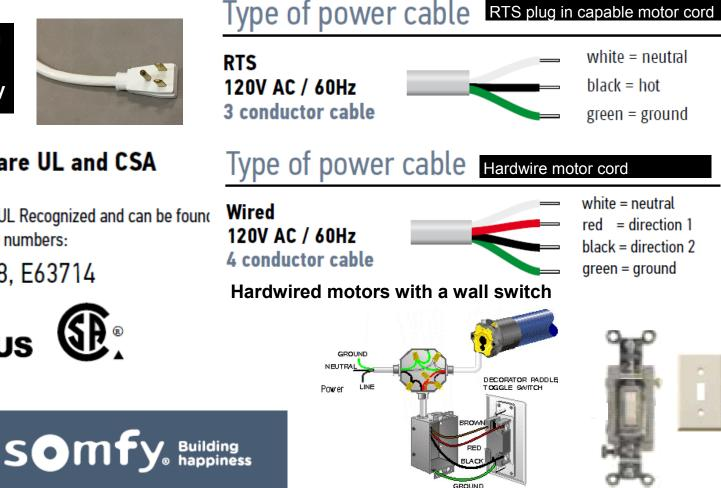
### All Somfy Motors are UL and CSA Recognized

 All SOMFY motors are UL Recognized and can be found under the following file numbers:

E60495, E60888, E63714

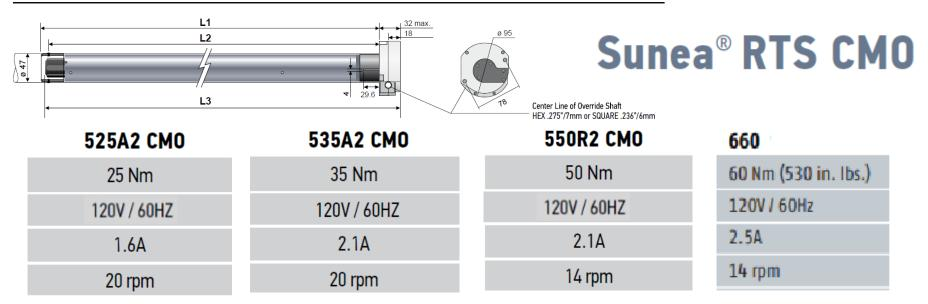




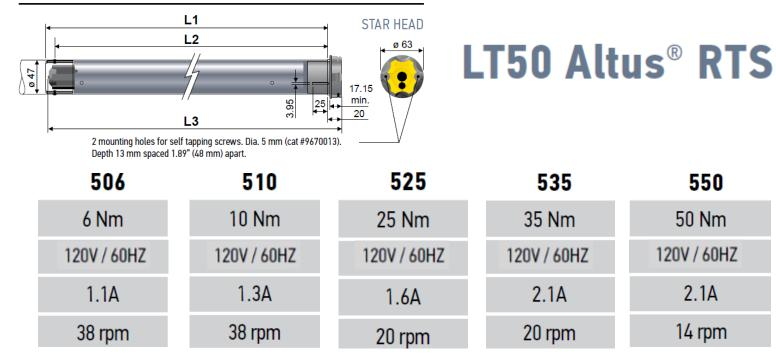


CONNECTED TO BOX

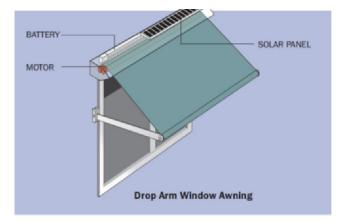
#### Dimensions



#### Dimensions



## Autosun solar powered motor for Combi awnings






The Simu solar powered motor can be utilized with smaller sized exterior awnings like Combi window awnings. Please see your Sunair dealer for options and limitations. This battery powered motor does not require a hardwiring or an electrician. The motor kit comes with a solar panel and can be ordered optional with a rechargeable battery pack. You must add a hand held remote to operate.



### Notes

Note: Sunair<sup>®</sup> reserves the right to change engineering, specifications, and prices without notice. Images and Illustrations in the catalog may vary from digital and printed manuals.





# SUNPROOFING AMERICA!



#### MARYLAND LOCATION

Mailing: P.O. Box 1068 Shipping: 7785 Rt. 175 Jessup, MD 20794

Toll Free	800 -	548 -	0408
-----------	-------	-------	------

- Phone: 410 799 1145
- Fax: 410 799 5584

### www.sunairawnings.com

#### **ARIZONA LOCATION**

Mailing: <u>Same as Jessup</u> Shipping: 3807 West Thomas Rd. Phoenix, AZ 85017

Toll Free	877 - 272 - 3920
Phone:	602 - 272 - 3920
Fax:	602 - 272 - 3925

### info@sunairawnings.com