

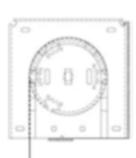
## **ISC6000** Interior shades

The ISC6000 is a vertical rolling interior shade system. The 6000 shade is operated by a manual chain drive as standard with optional motorized operation. Motorized control is an option with either a ultra quiet Sonesse 30 battery operated radio controlled motor or 404 Sonesse RTS Altus motor. Available with an optional fascia covering of 3" & 4" depending on height of the screen.

Туре	*Standard Frame Colors	Standard Widths	Standard Heights	Recommended Applications	Recommended Fabrics
ISC6000	White, Anodized Silver & Black, Bronze, Vanilla	Up to 11' 10' max chain	Up to 14' Dependent on fabric	Residential & Commercial Windows	Mermet E screen & Twilight / Other fabrics special order

- The R screen is the original Rollease clutch system. With 3" or 4" straight fascia.
- Minimal light gaps.
- Ideal for both residential and commercial applications.
- Chain operated or optional motorized operation.
- Available with Sonesse 30 Ultra quiet RTS
   Battery motor operation or 404 Altus hardwire Motors.






| \*Note:


ISC6000 without Fascia frame color is only available in White & Black.

## **ISC6000 Interior screen**

#### STANDARD CHAIN OPERATED SHADE







#### **OPTIONAL FASCIA:**

Max screen height 3" Fascia is 8 ft. Max screen height 4" Fascia is 14 ft.

#### **OPERATION:**

Standard chain operated.

Optional: Somfy Altus 404 motor & Sonesse battery motor.

#### **CHAIN COLORS:**

**PLASTIC: Brown, White** 

#### Nickle Plated



**METAL:** 



Gray

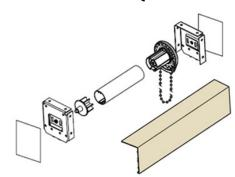


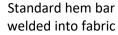






#### **OPTIONAL SQUARE 3" & 4" FASCIA**











### \*AVAILABLE FASCIA COLORS

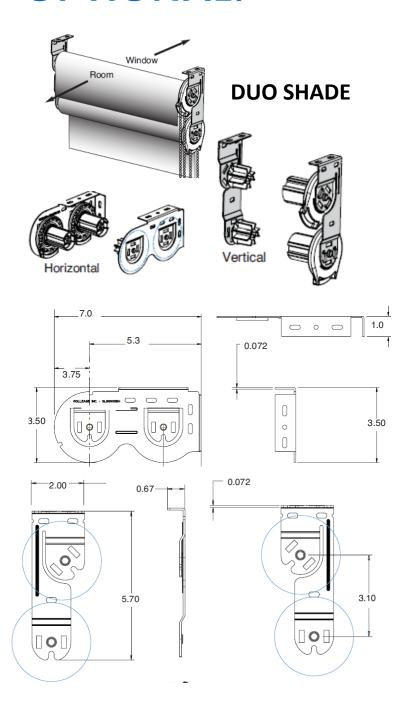
Black

\*Note: ISC6000 without Fascia frame color is only


WARNING: All chain operated screens must have a child lock safety device installed on all chains as per illustration above

## **OPTIONAL:**

### Please inquire with Sunair Office for a special quote.













**ROUND COVER** 

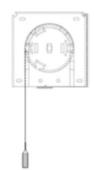


## **ISC7000** Interior shades

The ISC7000 is a vertical rolling interior shade system. The 7000 is standard with motorized operation. Available with an optional fascia covering of 4". Motorized units available with hard wired radio controlled 500 series RTS Altus motor.

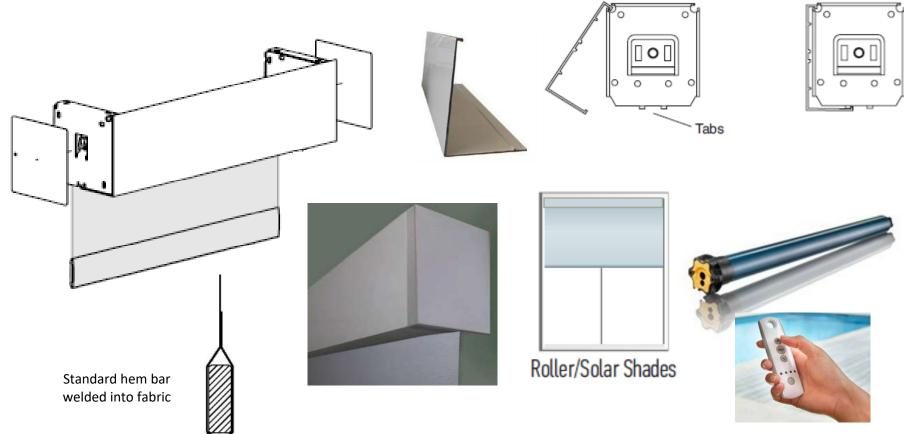
Туре	Standard Frame Colors	Standard Widths	Standard Heights	Recommended Applications	Recommended Fabrics
ISC7000	White, Anodized Silver & Bronze, Vanilla	Up to 14' 24' with split	Up to 14' Dependent on fabric	Residential & Commercial Windows	Mermet E screen & Twilight / Other fabrics special order

- The R screen is the original Rollease interior screen system.
- Minimal light gaps.
- Ideal for both residential and commercial applications.
- Available with motorized operation using Somfy 500 series LT50 RTS Altus hardwire Motors.
- Easy installation
- · Chain operated not available






## **ISC7000 Interior screen**



#### **AVAILABLE FASCIA COLORS**

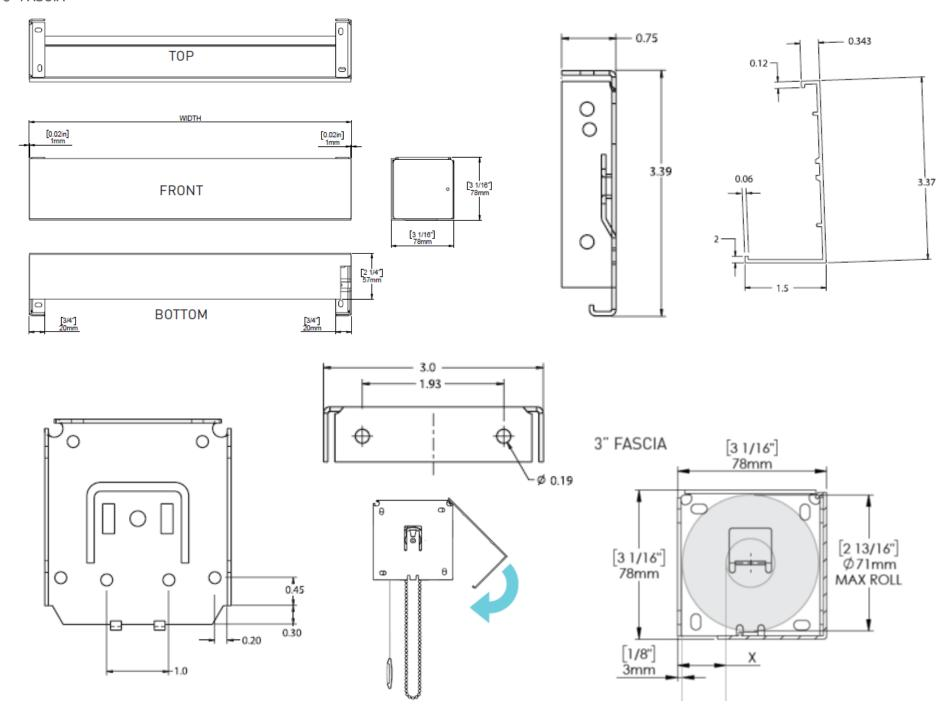


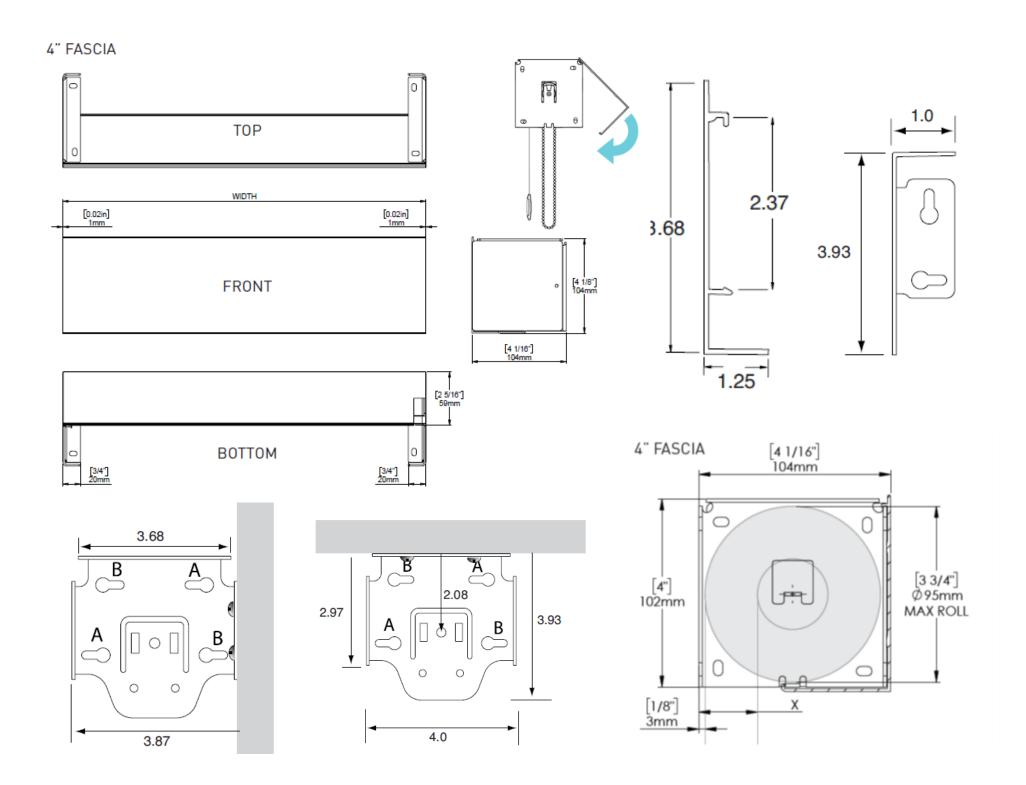
#### **OPTIONAL FASCIA:**

Max screen height 4" Fascia is 14 ft.

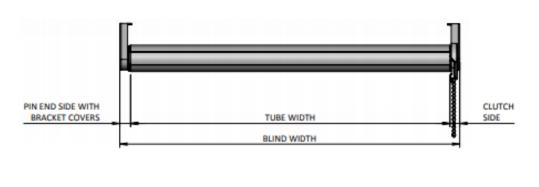
#### **OPERATION:**

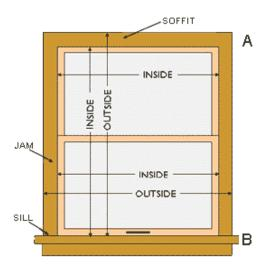
Standard motorized with Somfy LT50 Hardwire RTS Altus motor (Remote additional).





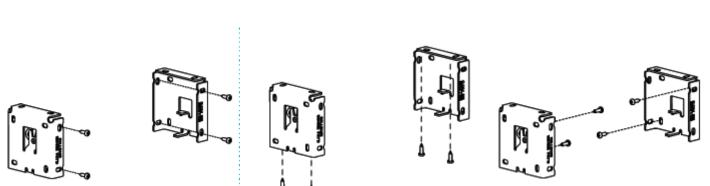
#### **MEASURING ISC6000 & 7000:**

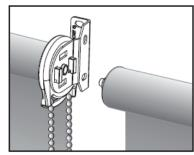




<u>Width:</u> All widths must be submitted to the factory as finished sizes. No factory deductions will be made. Shades are manufactured with measurements "outside of bracket" to "outside of bracket". If fascia is ordered, the fascia will be cut the width of the brackets as well. The plastic end caps that are added on each for a finished look will add about 1/8" on each side to the width. If you are mounting between columns that protrude, the end caps are not needed. So, make sure you deduct enough on the width of the screen to accommodate the extra 1/8" on each side for the beauty cap if needed and used. The bracket you will receive will depend on if the shade has fascia or not, and what size fascia if ordered.

<u>Height:</u> The height of the screen you order will be from the top of the roller assembly to the bottom of the internal hem weight bar when the shade is lowered.





Note: If sharing a bracket between two shades, bracket can only be shared by a clutch and a pin end, not a clutch-to-clutch or pin end to pin end.

#### Interior Screen Fabric



## E Screen

Conventional | 1% 3% 5% 10% openness



### **Product Specifications Sheet**











# **AVILA Twilight**



Interior Screen Fabric / 0% open

Privacy and Black out

Fire rated for residential applications

000060 Black

000050 Graphite

000001 Pewter

000018 Ash

000012 Frost

000016 Chalk

000020 Linen

000017 Canvas

000002 White



### SPECIAL ORDER FABRIC



## Mesa

Interior B/O Fabric

SPECIAL ORDER / QUOTE

#### FENESTRATION PROPERTIES

#### SHADING COEFFICIENT

Mesa	Ts	Rs	As	Tv	1/8" C/L	1/4" C/L	1/4" H.A.
Dove White	0	76	24	0	0.22	0.23	0.26

<sup>\*</sup>Similar fenestration data achieved for all other colors

#### SPECIFICATIONS

Series	SierraSol Mesa
Composition	100% Polyester with Acrylic Foam Backing (PVC-Free)
Openness Factor	Opaque
Weight	9.4 oz/yd² (320 g/m²) +/-5%
Thickness	0.022 in (.55mm) +/-5%
Colorfastness	Grade 6-7
Standard width	98.4" (2.5m) and 118" (3m)
Standard length	27yd/roll (25m)





## **SOMFY MOTOR WIRING ISC7000**





#### Radio Technology Somfy

Radio Technology Somfy® (RTS) allows wireless radio control of motorized applications via the RTS family of controls.

The three (3) wire cords can be wired in parallel. The standard four (4) wire cords must be hard wired with a traditional toggle wall switch. Screens can not be ordered with molded plugs on the end.

### All Somfy Motors are UL and CSA Recognized

 All SOMFY motors are UL Recognized and can be found under the following file numbers:

E60495, E60888, E63714





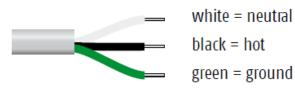




## Type of power cable

### RTS plug in capable motor cord

**RTS** 120V AC / 60Hz 3 conductor cable



## Type of power cable

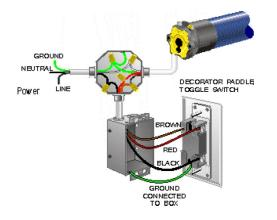
#### STANDARD Hardwire motor cord

Wired 120V AC / 60Hz 4 conductor cable



white = neutral red = direction 1 black = direction 2 green = ground

#### Hardwired motors with a wall switch





### SONESSE® 30 WIREFREE (LI-ION) RTS

## **ISC6000**



**SOMFY** / Battery operated rechargeable motor for interior roller shades (Ultra Quiet).





Roller/Solar Shades



## silence and simplicity



- Designed to perform quietly to enhance end-user experience.
- Built-in rechargeable lithium-ion battery minimizes maintenance and need to install and replace batteries.
- Great for interior roller shade applications ranging from small to larger window treatments.
- Ideal for areas where wiring is a challenge.
- Flexible speed and tilt power adjustments for optimal customization.
- Compatible with all Somfy remotes, My link, and Alexa Integration.

#### **Interior Roller Shade Size:**

Max 10 ft. wide x 8 ft High Minimum width 28" with motor

### **Specifications**

Voltage	12V DC		
Torque	2 Nm		
Sound Level	44 dBA		
Speed	10-28 rpm adjustable		
Low Battery Indicator	LED		
Radio Frequency for RTS	433.42 MHZ		





### **SOMFY REMOTES:**



Situo 1 & 4 hand held remotes

One (1) through (16) channel hand held or wall mounted remotes are available. Remotes are available in different colors to suit your style, please inquire.

somfy.

Situo hand-held remotes offer convenient and simple operation of every type of motorized application. Channels help organize the motorized products that are operated. Single channel remotes can operate one individual product or one group of motorized products. Multiple channel remotes can handle groups of motorized products.



Telis 1 Chronis RTS Timer



DecoFlex WireFree™ RTS Wall Switches



Telis 1 Patio for exterior use



Smoove® 1 RTS Surfact Mount Wall Switch



Telis 16 RTS Hand-held Remote

## **AVAILABLE AUTOMATIC SENSORS & CONTROLS**



Sunis & ThermoSunis Indoor WireFree™ RTS Sensors

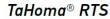
## **Somfy TaHoma® RTS Smartphone and Tablet Interface**

The Somfy TaHoma® gateway and smart phone app provides convenient and customized control of Somfy powered motorized shades, blinds, and other motorized solutions. Control up to 40 RTS (Radio Technology Somfy) channels using the TaHoma app. Multiple TaHoma devices can be joined for multi-zone control.



- North America app, you can remotely activate both Zigbee and RTS products Supports UP/ DOWN/MY/STOP commands for motorized shades/blinds.
- Supports incremental control for Tilt motors and lighting 2 Supports ON/OFF commands for control of lighting or other devices powered via the Zigbee Smart Plug Multiple users.
- Remote access Control4® Certified 
  ☐ Integration with third-party systems over IP ☐ Compatible with Somfy Synergy™ API























## **Bond Home / Smartphone and Tablet Interface**

<u>Bond Bridge</u> and <u>Bond Bridge Pro</u> works as a bridge between Wi-Fi and your remotes recorded signal allowing you to operate your Sunair shades, awnings, pergolas, ceiling fans, fireplaces and more with the Bond app. Works with Somfy and other motor manufacturers.



# Remote control from anywhere

Be able to control everything even from outside your home.



- Works with Alexa, Google Home, and SmartThings,
- Remote Control via Bond Home app
- · Works with iPhone or Android
- No installation needed
- Smart home functionality without breaking the bank

### Bond Bridge Pro: Added features...

- Ethernet port & PoE technology
- Smart home integrations
- Ceiling and wall mount

#### **OPTIONAL:**

• Sidekick for Shades: 5-channel Shade and awning

### **BOND REMOTE SWITCH:**

## Sidekick for Shades/Awnings: 5-channel Shade Keypad



- Wireless flush mount shade remote.
- Communicates directly with the shade.
- 10-year battery life.
- Set up shade limits no manufacturer remote required.
- This version of Sidekick does not support Scene Keypad functionality.
- 10-year battery life.
- Install with or without a workbox (flush mount).
- 5-channel control.
- Set up shade limits no manufacturer remote required.



## Notes

Note: Sunair® reserves the right to change engineering, specifications and prices without notice.

Images and Illustrations in the catalog may vary from digital and printed manuals.









#### **MARYLAND LOCATION**

Mailing: P.O. Box 1068 Shipping: 7785 Rt. 175 Jessup, MD 20794

Toll Free 800 - 548 - 0408

Phone: 410 - 799 - 1145

Fax: 410 - 799 - 5584

#### **ARIZONA LOCATION**

Mailing: <u>Same as Jessup</u>
Shipping: 3807 West Thomas Rd.
Phoenix, AZ 85017

Toll Free 877 - 272 - 3920

Phone: 602 - 272 - 3920

Fax: 602 - 272 - 3925

www.sunairawnings.com

info@sunairawnings.com