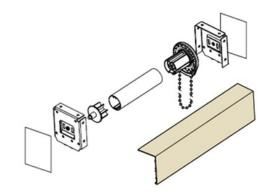
# ISC6000 & ISC700 Interior screen











Revised: Dec 14, 2018

## **BENEFITS OF SOLAR SCREENS**



Screen fully lowered down

- Reduces indoor temperatures and saves energy cooling your space.
- Cuts down on solar glare while retaining your view depending on mesh fabric type and openness factor.
- Cuts down on interior fading of floors, carpets and furniture.
- Can offer complete black out privacy blocking all light.

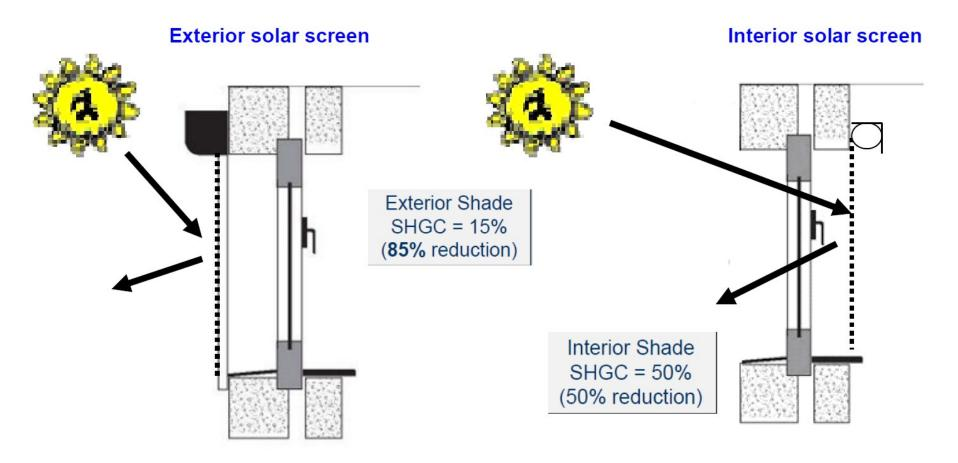


Screen partially down showing glare



Screen fully down and no glare

## **BENEFITS OF SOLAR SCREENS cont:**



Solar screens can be installed both on the exterior and interior applications of residential and commercial spaces. The benefit with exterior solar screens is that the fabric blocks the sun before it enters the home or space through the glass. Sometimes it is not feasible to install an exterior screen. In such a case, interior screens offer a good alternative. Interior screens are also more economical.

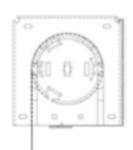


# **ISC6000** Interior shades

The ISC6000 is a vertical rolling interior screen system. The 6000 shade is operated by a manual chain drive as standard with optional motorized operation. Motorized control is an option with either a battery operated radio controlled motor or 404 Sonesse RTS Altus motor. Available with an optional fascia covering of 3" & 4" depending on height of the screen.

Туре	Standard Frame Colors	Standard Widths	Standard Heights	Recommended Applications	Recommended Fabrics
ISC6000	White, Anodized Silver & Bronze	Up to 10' 20' with split	Up to 14' Dependent on fabric	Residential & Commercial Windows	Alkenz 3000 & Mermet E screen

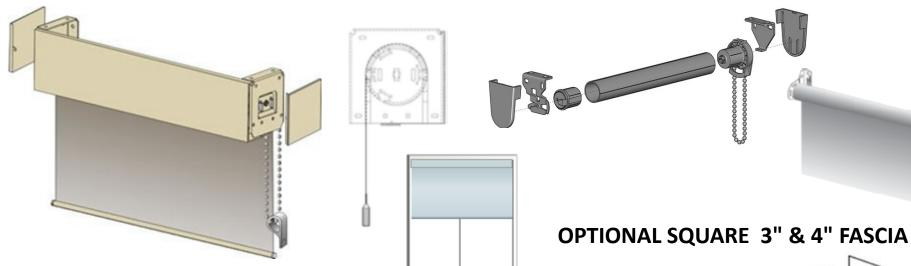
- The R screen is the original Rollease clutch system.
- Minimal light gaps.
- Ideal for both residential and commercial applications.
- Chain operated or optional motorized operation.
- Available with Sonesse 30 RTS Battery motor operation or 404 Altus hardwire Motors.
- Easy installation.





# **ISC6000 Interior screen**

#### STANDARD CHAIN OPERATED SHADE



#### **OPTIONAL FASCIA:**

Max screen height 3" Fascia is 8 ft. Max screen height 4" Fascia is 14 ft.

#### **OPERATION:**

Standard chain operated. **Optional Somfy Altus 404 motor &** Sonesse battery motor.

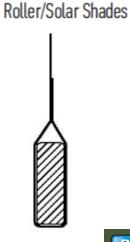
### **AVAILABLE FASCIA & FRAME COLORS**







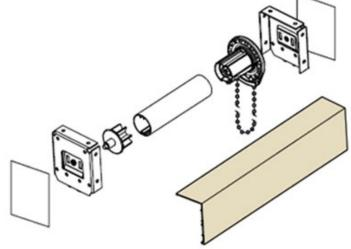
Standard hem bar welded into fabric



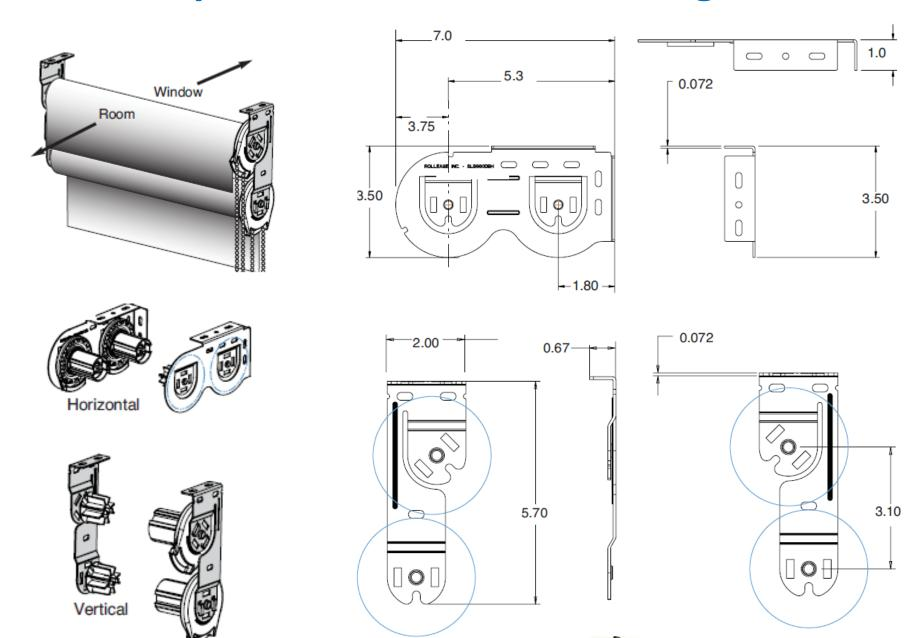








# ISC6500 optional DUO SHADE configuration:



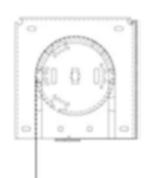


# **ISC7000** Interior shades

The ISC7000 is a vertical rolling interior screen system. The 7000 is standard with motorized operation. Available with an optional fascia covering of 4". Motorized units available with hard wired radio controlled 500 series RTS Altus motor.

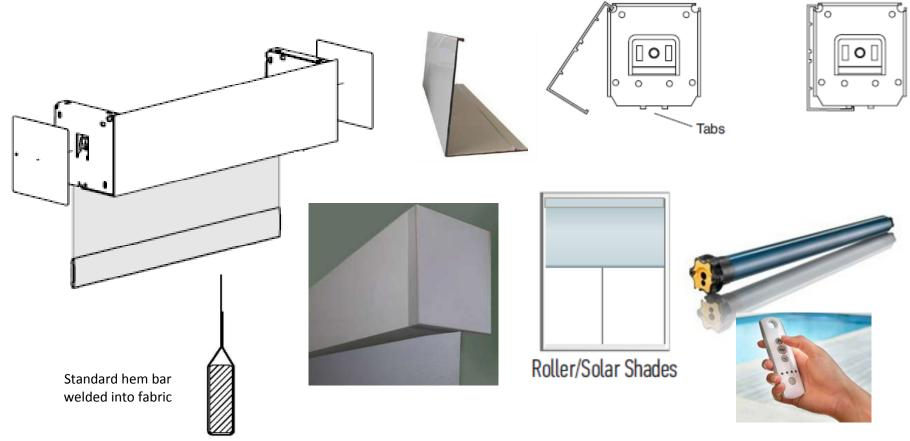
Туре	Standard Frame Colors	Standard Widths	Standard Heights	Recommended Applications	Recommended Fabrics
ISC7000	White, Anodized Silver, & Bronze	Up to 14' 24' with split	Up to 14' Dependent on fabric	Residential & Commercial Windows	Alkenz 3000 & Mermet E screen

- The R screen is the original Rollease interior screen system.
- Minimal light gaps.
- Ideal for both residential and commercial applications.
- Available with motorized operation using Somfy 500 series LT50 RTS Altus hardwire Motors.
- Easy installation





# **ISC7000 Interior screen**



### **AVAILABLE FASCIA & FRAME COLORS**

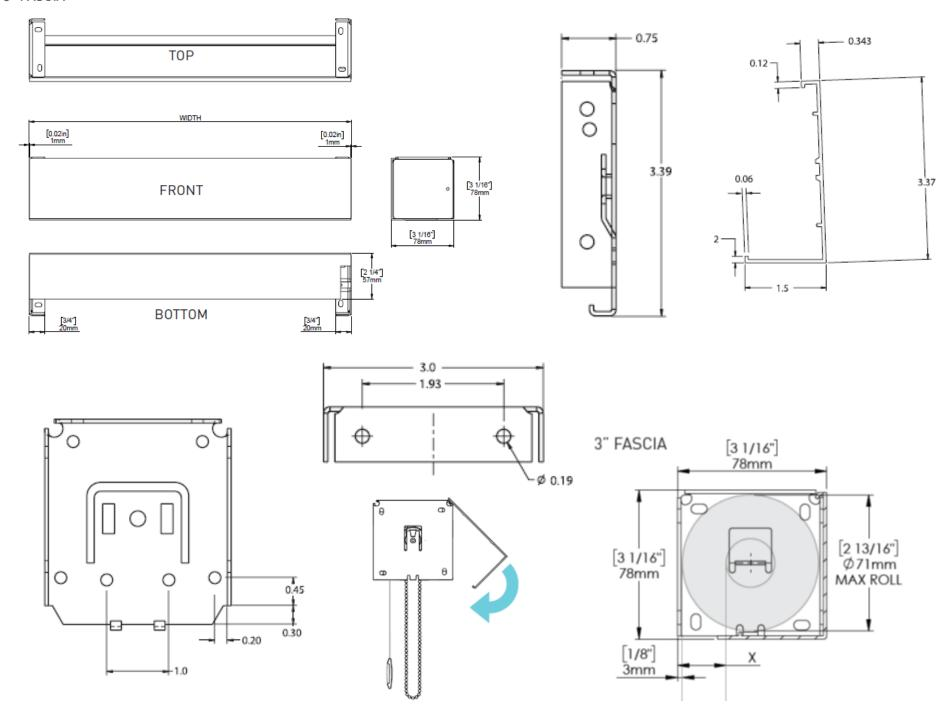


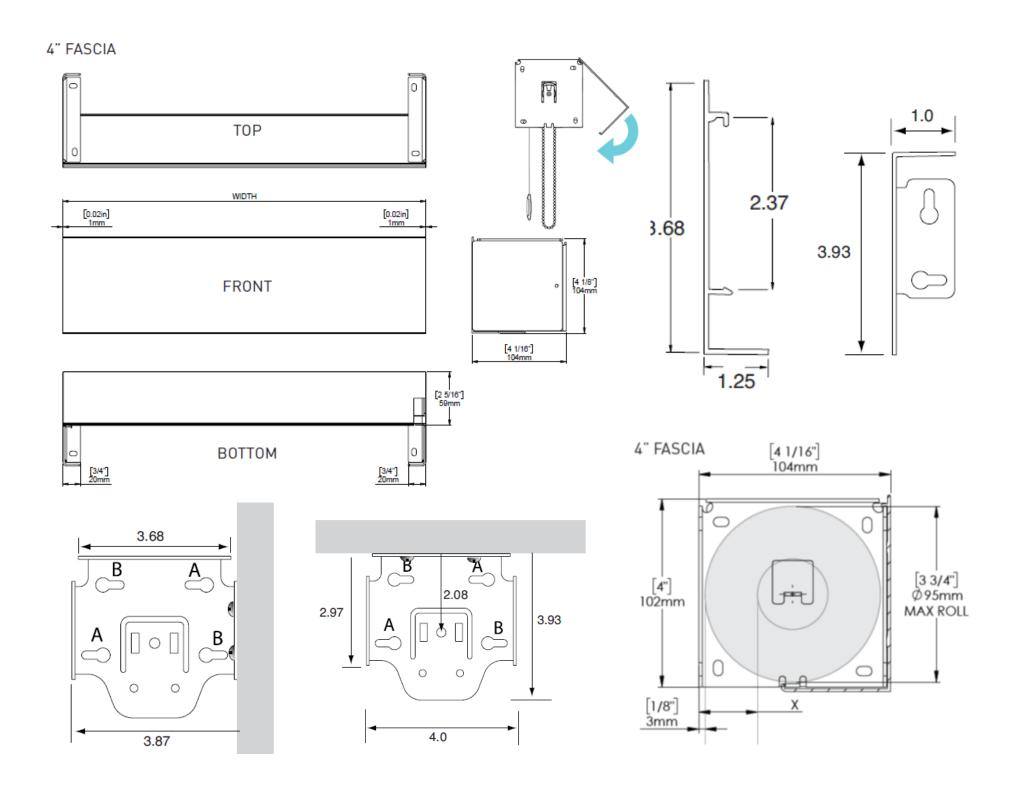
### **OPTIONAL FASCIA:**

Max screen height 4" Fascia is 14 ft.

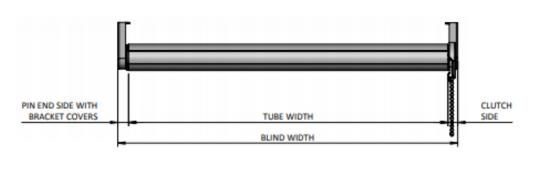
#### **OPERATION:**

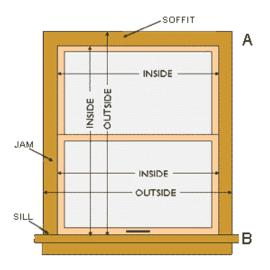
Standard motorized with Somfy LT50 Hardwire RTS Altus motor (Remote additional).





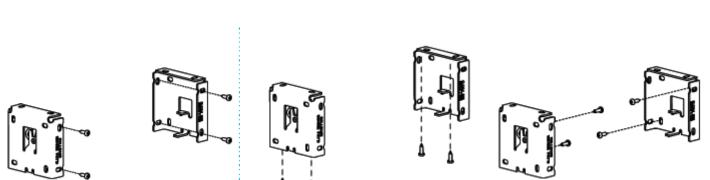
### **MEASURING ISC6000 & 7000:**

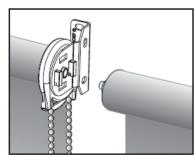




<u>Width:</u> All widths must be submitted to the factory as finished sizes. No factory deductions will be made. Shades are manufactured with measurements "outside of bracket" to "outside of bracket". If fascia is ordered, the fascia will be cut the width of the brackets as well. The plastic end caps that are added on each for a finished look will add about 1/8" on each side to the width. If you are mounting between columns that protrude, the end caps are not needed. So, make sure you deduct enough on the width of the screen to accommodate the extra 1/8" on each side for the beauty cap if needed and used. The bracket you will receive will depend on if the shade has fascia or not, and what size fascia if ordered.

<u>Height:</u> The height of the screen you order will be from the top of the roller assembly to the bottom of the internal hem weight bar when the shade is lowered.





Note: If sharing a bracket between two shades, bracket can only be shared by a clutch and a pin end, not a clutch-to-clutch or pin end to pin end.

# **3000 NET**





#### Sunshadow

1%, 3%, 5%, 10%

See list on next page for available colors

#### 3000 Net 1%

25% Polyester, 75% PVC Average 1%  $15.28 \text{ oz/yd}^2 (518 \text{ g/m}^2) \pm 5\%$ 0.026" (0.68mm) ±5% 68 ends x 50 picks/sq. inch Warp 218 / Weft 151 daN/5cm Warp 5.7 / Weft 7.2 daN Grade 8 98.4" (2.5m) 33 yd/roll (30m)

#### 3000 Net 3%

25% Polyester, 75% PVC Average 3%  $13.12 \text{ oz/yd}^2 (445 \text{ g/m}^2) \pm 5\%$ 0.022" (0.57mm) ±5% 54 ends x 46 picks/sq. inch Warp 197/ Weft 167 daN/5cm Warp 7.4 / Weft 7.0 daN Grade 8 98.4" (2.5m)

#### 3000 Net 5%

25% Polyester, 75% PVC Average 5%  $12.39 \text{ oz/yd}^2 (420 \text{ g/sgm}) \pm 5\%$ 0.022" (0.55mm) ±5% 47 ends x 47 picks/sq. inch Warp 170/Weft 170 daN/5cm Warp 6.6 / Weft 7.0 daN Grade 8 98.4" (2.5m) 33 yd/roll (30m)

#### 3000 Net 10%

25% Polyester, 75% PVC Average 10%  $11.36 \text{ oz/yd}^2 (385 \text{ g/m}^2) \pm 5\%$ 0.020" (0.52mm) ±5% 48 ends x 38 picks/sq. inch Warp 167 / Weft 154 daN/5cm Warp 6.8 / Weft 6.2 daN Grade 8 98.4" (2.5m) 33 yd/roll (30m)

33 yd/roll (30m)



## Interior Screen Fabric with "Surcharge"



N001, White/White



N091, Cream/Cream



N203, Beige/Gray



N303, Gray/Blue Gray






N901, Charcoal/ Charcoal N902, Charcoal/Bronze









N201, Beige/Beige



N301, Gray/Gray








N003, White/Gray



N202, Beige/Sable



N302, Dark Gray/Gray



N801, Bronze/Bronze



N903, Charcoal/Gray



NFPA 701



**Energy Saver** 



#### Interior Screen Fabric

## **Available NET 3000 Colors**

- X = available in that color, openness, and fabric width.
- Clear White "fields" indicates that color is not available in the designated width and opens factor.
- Yellow cells will be discontinued in 2019 as per below.
- Sunair does not stock these fabrics and there is a surcharge for every order of \$150 for the 1st screen ordered.

### SunShadow - 2019 Offering

Dec-18

Yellow cells will be discontinued and while supplies last for 2019

#### 3000 NET

		1%			3%			5%			10%	
Color	78"	98"	118"	78"	98"	118"	78"	98"	118"	78"	98"	118"
N001 White/White	х	x	x	x	х	x	x	x	x		x	х
N002 White/Beige	х	x	x	X	х	x	x	X	x		x	х
N003 White/Gray	х	X	X	X	х	x	X	X	x		X	х
N201 Beige/Beige			x		х	x	X	X	x			
N202 Beige/Sable								x				
N203 Beige/Gray	х	x	x	x	х	x	x	X	x			
N301 Gray/Gray		x	x	X	х	x	X	X	x			
N302 Gray/Dark Gray								X				
N304 Gray/Blue								X				
N801 Bronze/Bronze								Х				
N901 Charcoal/Charcoal	х	x	x	X	х	x	X	X	x		x	х
N902 Charcoal/Bronze		X	X	X	х	X	X	X	X			
N903 Charcoal/Gray		x	x	x	х	x	x	x	x			





# E Screen

Conventional | 1% 3% 5% 10% openness



## **Product Specifications Sheet**





/ Stone









# Mesa

Interior B/O Fabric

#### FENESTRATION PROPERTIES

#### SHADING COEFFICIENT

Mesa	Ts	Rs	As	Tv	1/8" C/L	1/4" C/L	1/4" H.A.
Dove White	0	76	24	0	0.22	0.23	0.26

<sup>\*</sup>Similar fenestration data achieved for all other colors

#### SPECIFICATIONS

Series	SierraSol Mesa
Composition	100% Polyester with Acrylic Foam Backing (PVC-Free)
Openness Factor	Opaque
Weight	9.4 oz/yd² (320 g/m²) +/-5%
Thickness	0.022 in (.55mm) +/-5%
Colorfastness	Grade 6-7
Standard width	98.4" (2.5m) and 118" (3m)
Standard length	27yd/roll (25m)



## **MOTORIZATION & AUTOMATION**



Sunair is proud to offer the full line of Somfy motors and controls for our awnings and screens program. SOMFY RTS features interior screen motors that are hardwire 110 volts, and battery operated motors with integrated radio receivers that allows you to operate the screen by remote control. You can operate your screens with a wall mounted or hand held remote or by smart phone device. With a simple click of a button on your remote, the shade will lower or retract automatically.

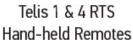






## **AVAILABLE BATTERY OPERATED REMOTES**







Telis 16 RTS Hand-held Remote

One (1) through (16) channel hand held or wall mounted remotes are available. Remotes are available in different colors to suit your style, please inquire.

Telis hand-held remotes offer convenient and simple operation of every type of motorized application. Channels help organize the motorized products that are operated. Single channel remotes can operate one individual product or one group of motorized products. Multiple channel remotes can handle groups of motorized products.



Telis 1 Chronis RTS Timer



DecoFlex WireFree™ RTS Wall Switches



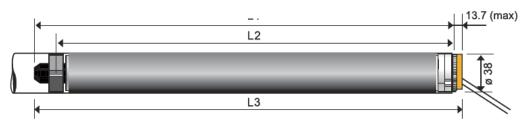
Telis 1 Patio for exterior use

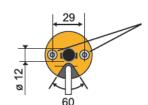


Smoove® 1 RTS Surfact Mount Wall Switch

# Altus® 40 RTS

# **SOMFY HARDWIRE MOTOR**





2 holes for self tapping mounting screws (diameter: 4mm, depth: 9.4 mm).

Self tapping mounting screws are included with each motor.

NOTE: Illustration dimensions in millimeters (mm).

**Voltage Supply** 

120V AC

**Index Protection Rating** 

IP 44

(exterior rated)

Limit Switch Type

.. ..

Electronic (RTS)

Limit Switch 250 Turns

Capacity

(limited to 3 minutes of rotation without stop)

Temperature

**Working Range** 

14°F to 104°F (-10°C to 40°C)

Insulation Class


Class 1 for 120V AC

#### 40452

Torque	4 Nm
Nominal Voltage	120V / 60HZ
Rated Current	.95 A
Speed	36 rpm

# Type of power cable





white = neutral

black = hot

green = ground



#### Radio Technology Somfy


Radio Technology Somfy® (RTS) allows wireless radio control of motorized applications via the RTS family of controls.






### SONESSE® 30 WIREFREE (LI-ION) RTS

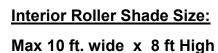
SOMFY / Battery operated rechargeable motor for interior roller shades.







Roller/Solar Shades



# silence and simplicity

- Designed to perform quietly to enhance end-user experience.
- Built-in rechargeable lithium-ion battery minimizes maintenance and need to install and replace batteries.
- Great for interior roller shade applications ranging from small to larger window treatments.
- Ideal for areas where wiring is a challenge.
- Flexible speed and tilt power adjustments for optimal customization.
- Compatible with all Somfy remotes, My link, and Alexa Integration.

## **Specifications**

Voltage	12V DC
Torque	2 Nm
Sound Level	44 dBA
Speed	10-28 rpm adjustable
Low Battery Indicator	LED
Radio Frequency for RTS	433.42 MHZ





## **AVAILABLE SENSORS & CONTROLS**



Sunis & ThermoSunis Indoor WireFree™ RTS Sensors

The latest addition to the Radio Technology Somfy® accessory range uses the intensity of the sun to provide automatic control of window coverings in the home. With the Sunis Indoor WireFree™ RTS sun sensor, users experience:

- · Thermal Comfort: optimizes room temperature levels
- Protection of Interior Décor: preserves the life of valuable furnishings by reducing damage caused by UV rays
- Energy Savings: protects against heat gain and heat loss
- · Increased Security: creates a "lived-in look"

The Somfy myLink™ is a simple device that turns your smartphone or tablet into a sophisticated remote control for motorized products featuring Radio Technology Somfy®, allowing you to operate them whether you're home or not. Combine all the benefits of Somfy's RTS hand-held remotes and timers in a convenient app.











# Notes

Note: Sunair® reserves the right to change engineering, specifications, and prices without notice.

Images and Illustrations in the catalog may vary from digital and printed manuals.









#### **MARYLAND LOCATION**

Mailing: P.O. Box 1068 Shipping: 7785 Rt. 175 Jessup, MD 20794

Toll Free 800 - 548 - 0408

Phone: 410 - 799 - 1145

Fax: 410 - 799 - 5584

#### **ARIZONA LOCATION**

Mailing: <u>Same as Jessup</u>
Shipping: 3807 West Thomas Rd.
Phoenix, AZ 85017

Toll Free 877 - 272 - 3920

Phone: 602 - 272 - 3920

Fax: 602 - 272 - 3925

www.sunairawnings.com

info@sunairawnings.com